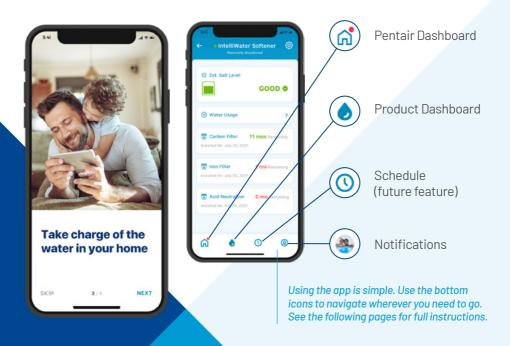


PENTAIR HOME FOLEO SMART SOFTENER

Homeowner Guide

Water is essential to our well-being. The Pentair Home Foleo Smart Water Softener is WiFi-enabled and designed to sync with the Pentair Home app, giving you the information you need about your water anytime, anywhere.



1. GET THE APP



Search for and download Pentair Home in the App Store or Google Play







on the state of th

Open the app and select Sign Up. Create a username and password. Check your email and click on the verification link to get started.

2. SET UP YOUR ACCOUNT



STEP 01

Using your verified email address, log into the app.

Create your profile.

3. CONNECT YOUR SOFTENER TO THE APP

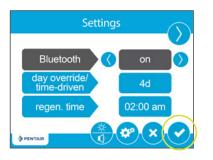


O1

At your softener, press the Gear icon on the display. O₂

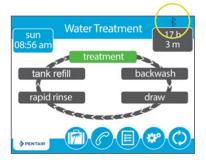
Press the Bluetooth® wireless technology Off button then use the right arrow to turn Bluetooth on (also make sure your phone's Bluetooth® is on).

3. CONNECT YOUR SOFTENER TO THE APP



STEP 03

> Press the Check Mark icon.



STEP 04

The black Bluetooth® logo signifies the connection is now open.

4. ADD YOUR DEVICE



STEP 1

Choose the device (name will always start with the letters PNR).

Note: The Bluetooth® icon on the softener valve will turn white after connecting, so you know you've made a successful connection.

www.pentair.eu